

TIPS / WINDOWS

How to Bypass the Windows 8 Password Screen But Keep Your Password

By Jim Tanous on August 24, 2014 at 12:22 PM • @mggjim

All Windows users should have a strong account password, but not everyone necessarily needs to require a password in order to log-in to their PC. In Windows 8, you can avoid the password login screen by simply removing your user account password, but doing so would leave you vulnerable to things like remote access attempts. Here's how you can bypass the Windows 8 password screen while still maintaining your account password.

We've found the perfect accessory for summer: custom-engraved Yeti Tumblers and Colsters from Perfect Etch. Surprise your friends, family, clients, or employees with a name, logo, or special message etched into the world's best beverage containers.

OS X		
Window	vs	
Mobile		
Games		
Reviews		
Editorials		
Tips+		
pressing Windows Key + X .	Note that y menu may look different depending on your	
version of Windows 8.	f	
	g +	
	ッ	

All versions, however, should have a option labeled **Command Prompt (Admin)**. Click it to launch a Command Prompt window with administrator privileges, and agree to the User Account Control prompt when it appears.

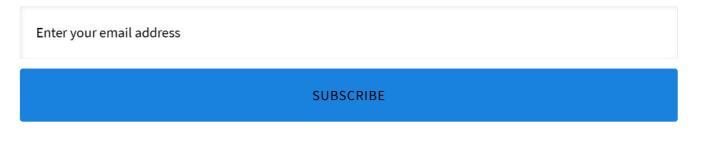
OS X		
Windows		_
Mobile		
Games		
Reviews		
Editorials		
Tips+		
control userpasswords2	Y Twitter	
	-	

This will open the User Accounts management window, listing all of the user accounts on your PC. If you're sure that you want to **Gingble** the password requirement and bypass the Windows 8 password screen view booting or logging in, **uncheck** the box labeled "Users must enter a user name and password to use this computer." Note that this will disable the login password requirement for all users of the PC, so only perform these steps if you're the only user, or if you trust all people who have physical access to the system.

Click Apply and you'll be asked to verify the change by entering your admin password

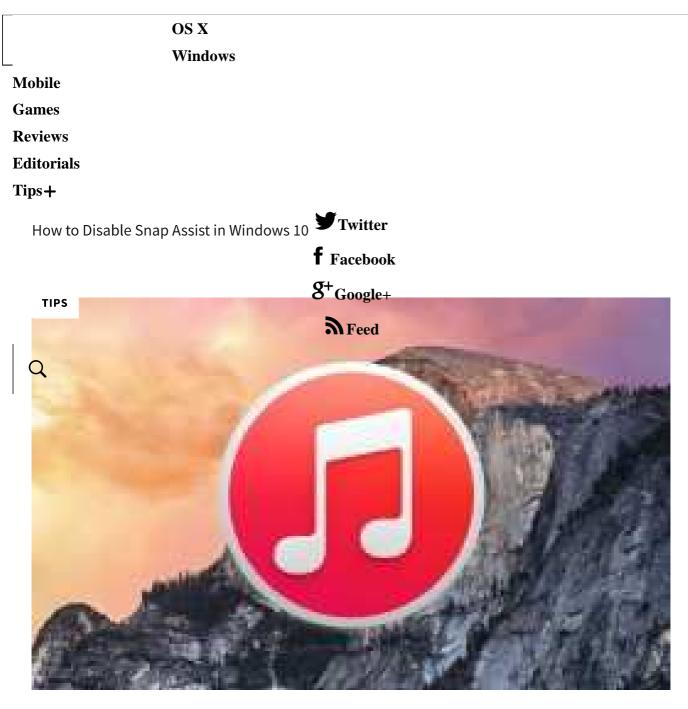
OS X	
Windows	
Mobile	
Games	
Reviews	
Editorials	
Tips+ Want news and tips from TekRevue TekRevue Weekly Digest using the b reserved exclusively for subscribers. ● 2 ● 6 f 29 g+ 0 CREGORIES: TIPS / WINDOWS TAGS: #HOW TO #PASSWORDS #POWER USER MEN	<pre>delivered directly to your inbox? Sign up for the Twitter ox below. Get tips, reviews, news, and giveaways f Facebook & Google+ Treed</pre>

Sign Up for the TekRevue Weekly Digest



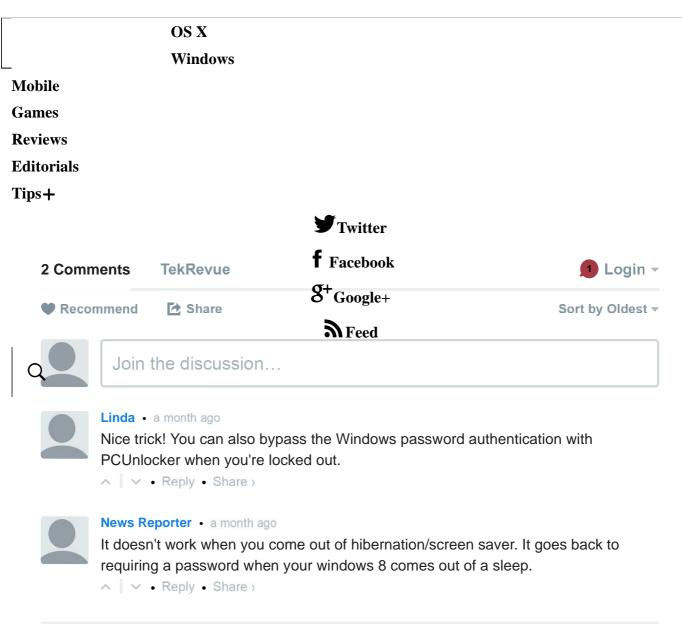
READ MORE IN **<u>TIPS</u>** OR **<u>WINDOWS</u>** ON TEKREVUE





How to See Your iTunes Purchase History





RAAL I ANALISI I I I I I S		A LINE	4		\cap .
----------------------------	--	--------	---	--	----------

TIPS	
APPS	
GAMING	
МАС	
MOBILE	
ONLINE	
WINDOWS	
Sep 1 Pers and Apl do Dand Cover Sep 2 Covers of the second sec	Turn Your Favorite Websites Into Chrome Custom Search Engines
	How to Force Chrome to Use the Standard OS X Print Window

OS X	
Windows	
Mobile	
Games	
Reviews	
Editorials	
Tips+	
COMPANY	Y Twitter
ABOUT TEKREVUE	f Facebook
GET IN TOUCH	g^+ Google+
SPONSORSHIPS	A Feed
SIGN UP FOR THE TEKREVUE WEEKLY	DIGEST

Enter your email address

SUBSCRIBE

© TEKREVUE LLC. ALL RIGHTS RESERVED. TEKREVUE USER AGREEMENT / TEKREVUE PRIVACY POLICY

Built by